Formosa Plastics Corporation



=台灣塑膠工業股份有限公司

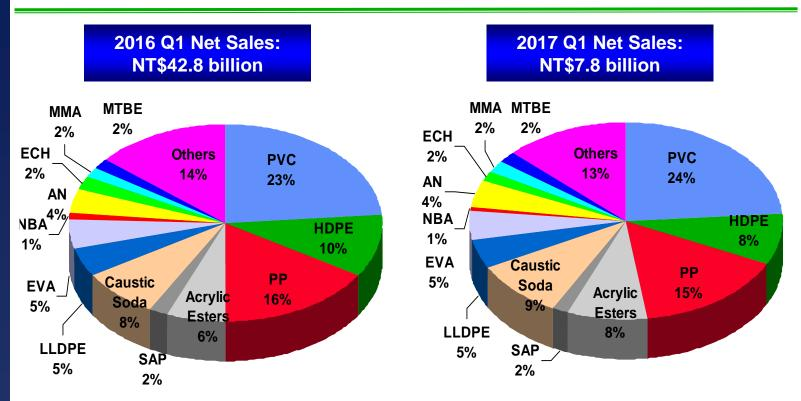
2017 Q1

Operation Performance Highlights




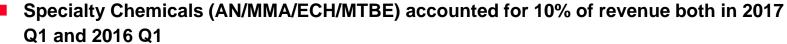
March 31, 2017

Revenue Breakdown by Product (IFRS)





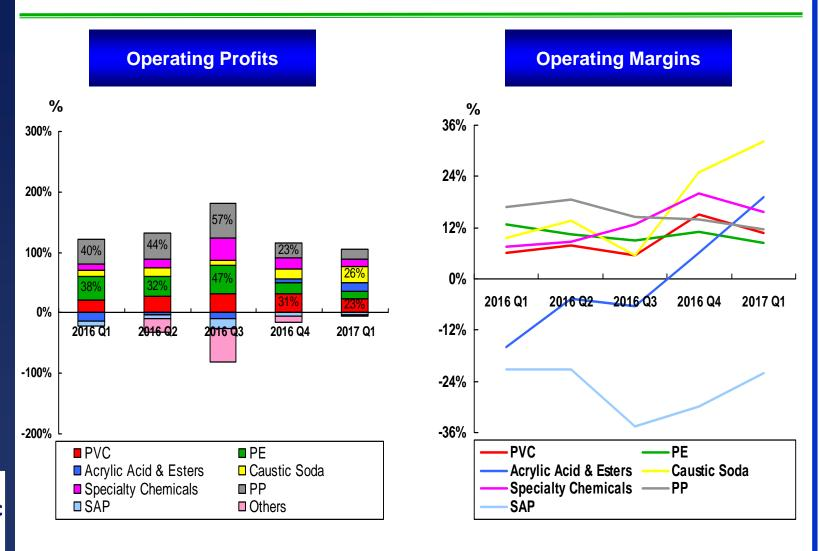




Revenue in 2017 Q1 rose 11.7% from 2016 Q1, mainly due to increasing ASP of all products except ECH, and increasing sales volume of Caustic Soda, EVA & LLDPE



Operating Profits Breakdown by Product Caustic Soda & PVC are the key profit contributors in 2017 Q1





Note: Specialty Chemicals include AN, MTBE, MMA and ECH

Capacity Expansion Plan

1. Ningbo, China (Total investment US\$ 11 mn)

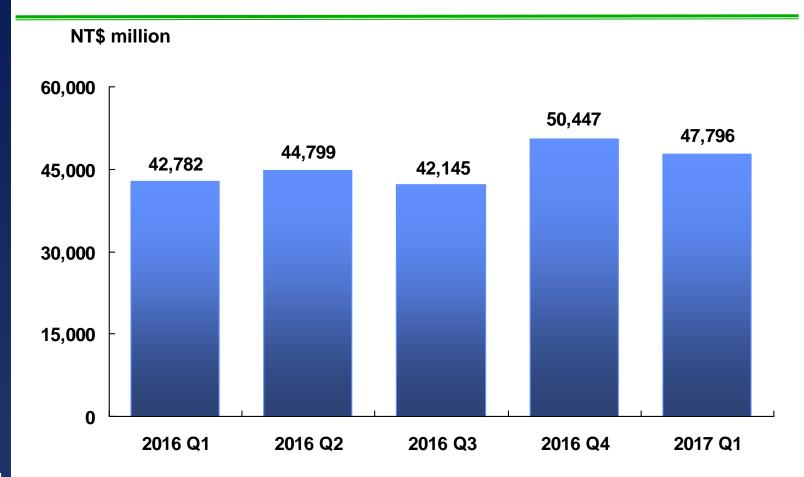


2. Texas, USA (Total investment US\$ 540 mn)





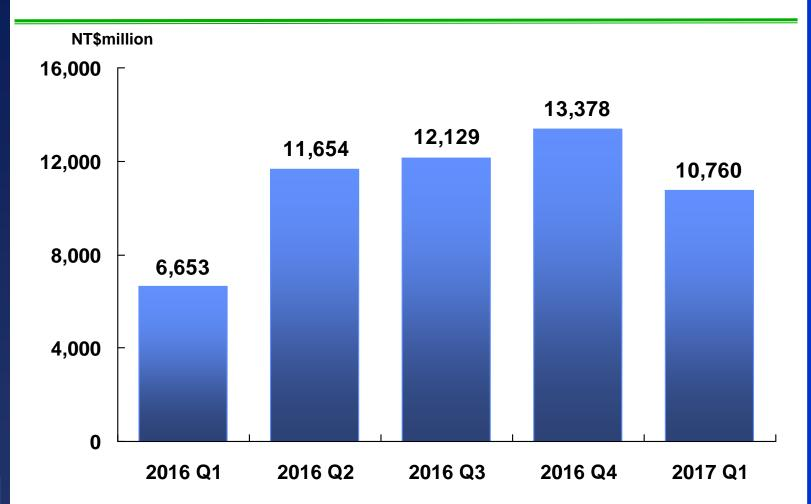
Consolidated Revenue (IFRS)





- Revenue fell 5.3% in 2017 Q1 from 2016 Q4 mainly due to
 (1) decreasing sales volume given lower utilization rate and
 - (2) higher ASP of PE, PP, AE and specialty chemicals

Pre-tax Income





- Pre-tax income fell 19.6% in 2017 Q1 from 2016 Q4 mainly due to
 - (1) lower investment income from FPCC & FGC and
 - (2) FX loss given strong NTD/USD exchange rate