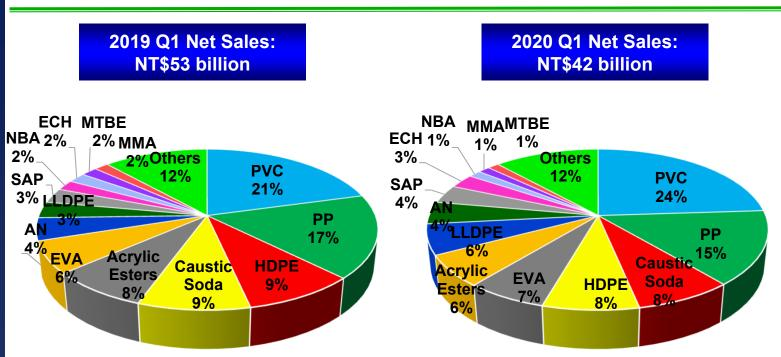
Formosa Plastics Corporation

Operation Performance Highlights



March 31, 2020

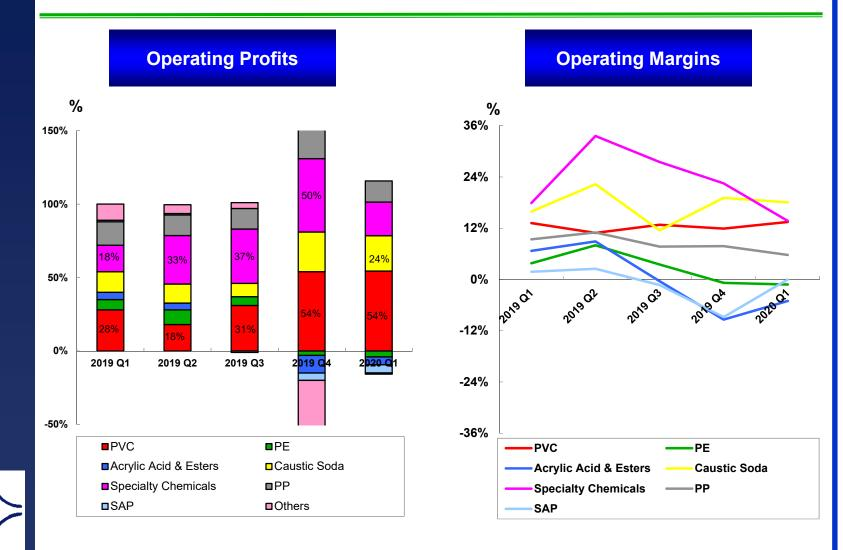
Revenue Breakdown by Product (IFRSs consolidated)



- PVC accounted for 24% and 21% of revenue in 2020 Q1 and 2019 Q1 respectively PE (HDPE/EVA/LLDPE) accounted for 21% and 18% of revenue in 2020 Q1 and 2019 Q1 respectively
- Specialty Chemicals (AN/MMA/ECH/MTBE) accounted for 9% and 10% of revenue in 2020 Q1 and 2019 Q1 respectively
- Revenue in 2020 Q1 fell 20.7% from 2019 Q1, mainly due to decreasing ASP of all products and decreasing sales volume of all products except for LLDPE, SAP and ECH



Operating Profits Breakdown by Product PVC & Caustic Soda are the key profit contributors in 2020 Q1



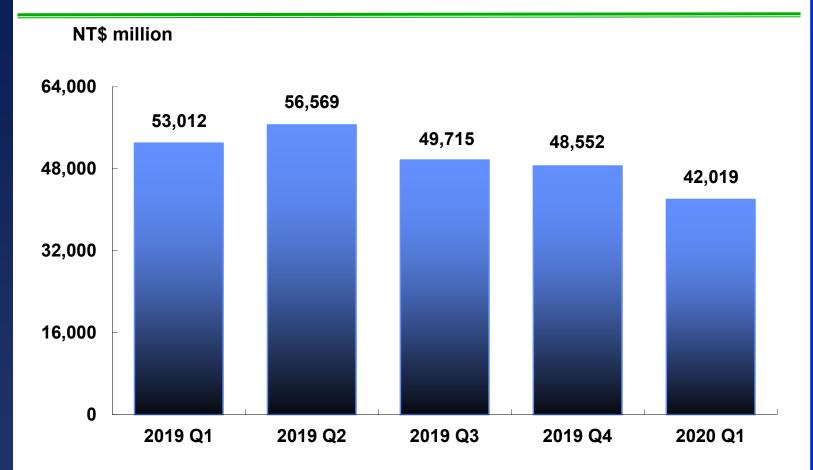
Note : Specialty Chemicals include AN, MTBE, MMA and ECH

Capacity Expansion Plan



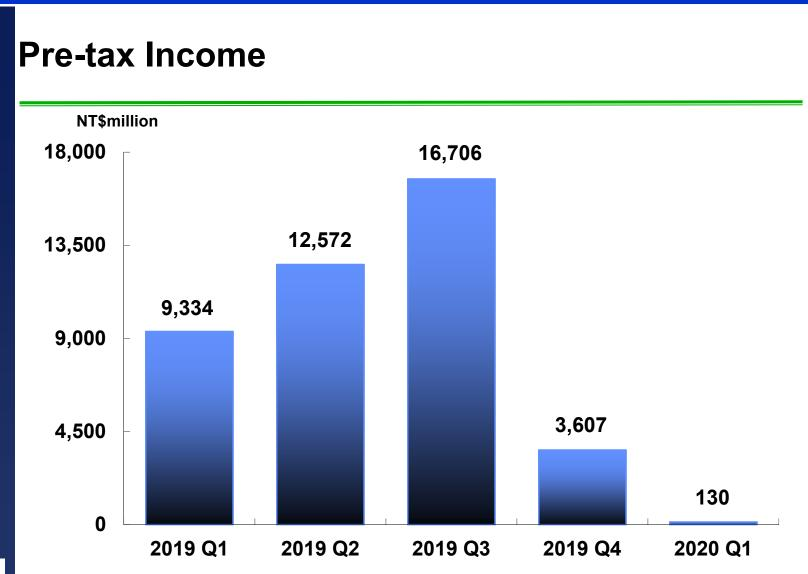


Consolidated Revenue (IFRSs)





Revenue fell 13.5% in 2020 Q1 from 2019 Q4 mainly due to decreasing ASP of all products





Pre-tax income fell 96.4% in 2020 Q1 from 2019 Q4 mainly due to decreasing investment income from FPCC